Medi-7000

Hi-speed X-ray Digitizer 7 Seconds

Medical Imaging Systems

High-speed Scanning — 7 Seconds per Chest X-ray

Microtek medical grade digitizer, the Medi-7000, can rapidly digitize Chest X-ray film in 7 seconds. Adopted with the technology of LED light source, the Medi-7000 can reach full brightness and instant operation immediately. The energy-saving Medi-7000 is perfect for fast-paced environment of the doctor's office, QC Station and PACS.

The Medi-7000 can scan various sizes of X-ray films up to 14" x 35", letting users easily archive X-ray films in digital records. Equipped with a superior optical resolution, a higher Dmax, and the 16-bit grayscale, the Medi-7000 ensures that the each scan can capture the details presenting in the film and thus offers the superior image quality to the medical professionals. It provides not only great image quality but also many powerful software features for image management at an affordable price.

Besides, it is easy to operate, clean, and maintain. In addition, through the MiPAX systems with DICOM ready function, users can easily and quickly make medical X-ray digitized. MiPAX also supports telemedicine by sending DICOM files to any PACS/RIS system through intranet or internet.

Features

- CE MDD, FDA certified
- 7 seconds per scan for Chest X-ray
- No warm-up time with LED light source
- 4.0 Dmax, 600 dpi optical resolution
- Archives X-ray films from 2.5" x 2.5" to 14" x 35"
- Supports DICOM 3.0 and telemedicine with optional MiPAX
- Easy to operate, clean, and maintain
- Offers better quality, performance, and secure e-medical records



Instant Scan without Warm-up Time

Adopting LEDs as the light source, there is no need to warm up before carrying out the scan, which boots your productivity and reduces energy costs amazingly.

Automatic Scanning

The Medi-7000 offers increasing productivity for X-ray film digitizing with an auto-scan function, which enables the Medi-7000 to detect the X-ray film on the tray automatically and to perform a smart scan directly without any setting hassles. It helps you to run scans efficiently.

ScanWizard Medi Software

ScanWizard Medi is exclusively for Microtek X-ray film digitizers, allowing to capture X-ray images in digital format. It features many image controls, such as auto-crop, auto-deskew, auto-density, auto-scan, and custom exposure, making that digitizing of X-ray film is easy, fast, and complete.

Supports PACS/RIS with Powerful Medical Systems of MiPAX

Through the MiPAX systems with DICOM ready function, you can easily and quickly make X-ray films being archived with many powerful features, including query, retrieve, view, measurement, notation, report, DICOM print, CD-burning, database backup, and send DICOM files to any PACS/RIS system.

MiPAX Xray

Specifications

Product Model MSS-600XU2LT

Scanner Type Sheet-fed digitizer Image Sensor CCD

I FD

Optical Resolution 600 dpi (42 µm spot size, 12 lp/mm) Light Source

Scanning Area Min: 2.5" x 2.5" (63.5 x 63.5 mm) Max: 14" x 35" (355.6 x 889 mm)

Scanning Speed 7 seconds @ 300 dpi, 14" x 17"

Scanning Mode 8 / 12 / 16-bit grayscale

Dynamic Range 0.12D ~ 3.7D, 4.0 Dmax

Connectivity Hi-Speed USB (USB 2.0)

Dimensions (L x W x H) 330 x 526 x 435 mm (w/o tray) 738 x 526 x 696 mm (w/ tray)

Weight 38.58 lbs (17.5 kg)

Power Supply AC 100V-240V, 47-63 Hz, 1.5 A (Max.)

Power Consumption 54.9 Watts (Max.)

Certifications CE 0120, FDA, SFDA, TFDA, CCC System Requirements

- Color display with 24-bit color output capability
- · Pentium IV PC or higher with USB port
- Windows XP / Vista / 7

Scanning with MiPAX-Xray (optional)

- DVD-RW drive
- 19" (4:3 / 1280 x 1024) of monitor
- Intel[®] Core2 Duo Processor E7400 at 2.80 GHz or above PC
- 2 GB DDR2 RAM at 800 MHz
- 250 GB of hard disk
- Gigabit Ethernet LAN
- Windows[®] XP Professional SP3

For more details on product, please contact your local Microtek sales or dealers.







MICROTEK INTERNATIONAL, INC.

SFI!

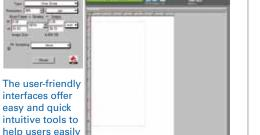
No. 6 Industry East Road 3, Science-Based Industrial Park, Hsinchu 30075, Taiwan Tel: 886-3-577-2155 Fax: 886-3-577-2598 http://www.microtek.com

MICROT DICOM READY

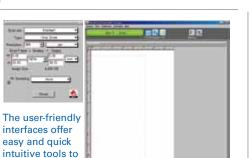
© 2014 Microtek. Microtek, Medi, MiPAX, ScanWizard are trademarks or registered trademarks of Microtek International, Inc. All other brands, product names and logos herein are trademarks or registered trademarks of their respective holders. Specifications, software bundles and accessories are subject to change without notice. Delivery of technical support services subject to change without notice. Not responsible for typographical errors. Digital Imagery © 2010 Jupiterimages Co. 20141030



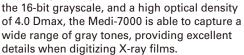
access.





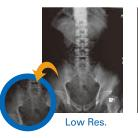







With a superior optical resolution of 600 dpi,


Superior Image Quality





MiPAX-Xray Workstation





• 2 GB RAM or more













7 Seconds per Scan for Chest X-ray

The Medi-7000 increases your productivity at fast scanning speed. Anyone can Sec finish the digitization of a Chest X-ray film (14" x 17") in 7 seconds at 300 dpi.